

Sensor Potentiometers

Series SP2500



Special features

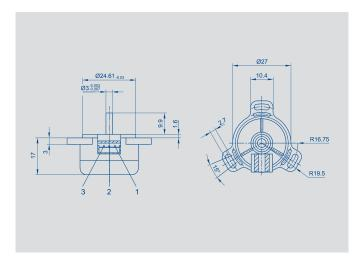
- Precision despite small dimensions for an inexpensive price
- very long life 50 x 10⁶ movements
- very good linearity standard ± 0.3 %
- very high resolution better than 0.01°
- unrestricted continuous rotation
- easy assembly by a synchroflange with 3 mounting plates
- optimal connection by an integrated snap-connector

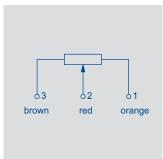
Precision potentiometer for measuring, control and instrumentation applications.

The distinguishing features of the SP 2500 include plastic housing, ball-bearings, a conductive resistance element and elastomer-damped wipers.

Fixings are in the form of elongated slots which allow simplicity in mounting together with ease of mechanical adjustment.

Reliability, long life, linearity, resolution and corrosion resistance further differentiate the SP25.





Description		
Size	servo size 11 two- part; housing and cover high-grade, temperature-resistant plastic	
Housing		
Shaft	stainless steel	
Bearings	stainless steel	
Resistance element	conductive plastic	
Wiper assembly	precious metal multi-finger wiper	
Electrical connections	3-pin snap connection	

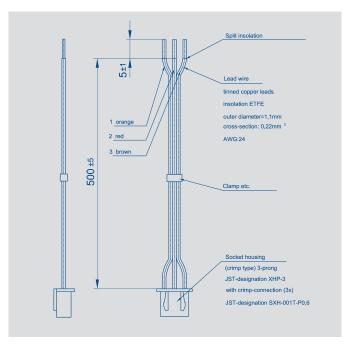
Novotechnik Messwertaufnehmer OHG

Postfach 4220 73745 Ostfildern (Ruit) Horbstraße 12 73760 Ostfildern (Ruit)

Tel. +49 711 4489-0 Fax +49 711 4489-150 info@novotechnik.de www.novotechnik.de

© 01/2007 Art.-Nr.: 062 738 Subject to changes Printed in Germany

Type Designations	SPK2501 A5033	SPK2501 A1812	
Mechanical Data			
Dimensions	see dimension dra	awing	
Mounting	with 3 cylinder screws M 2.5 and washers		
Mechanical travel	360 continuous		۰
Permitted shaft loading (axial and radial) static			
or dynamic force	15		N
Torque	≤ 0.1		Nom
Max. allowed rotational velocity	10 ⁴		rad/s ²
Weight	15		g
Electrical Data			
Actual electrical travel	335 ±2	120 ±2	۰
Nominal resistance	5.0	1.8	kΩ
Resistance tolerance	-0 +40		%
Repeatability	0.003 (0.04°)		%
Effective temperature coefficient of the output-to-applied voltage ratio	typical 5		ppm/K
Independent linearity	± 0.3	± 0.6	%
Max. permissible applied voltage	42		V
Recommended operating wiper current	≤1		μΑ
Max. wiper current in case of malfunction	10		mA
Insulation resistance (500 VDC, 1 bar, 2 s)	≥ 10		ΜΩ
Dielectric strength (50 Hz, 2 s, 1 bar, 500 VAC)	≤ 100		μА
Environmental Data			
Temperature range	-40+85		°C
Vibration	52000		Hz
	$A_{\text{max}} = 0.75$		mm
	a _{max} = 20		g
Shock	50 11		g ms
Life	50 x 10 ⁶		movem
(limitation on movements over dead zone)	ID 40 /DIN 100 ==	/ /IEO 500'	
Protection class	IP 40 (DIN 400 50) / IEC 529)	
Order Designations			
Туре	Art.no.		R in kΩ
SPK2501 A5033	038001		5
SPK2501 A1812	038002		1.8
Cable set ZK1-500	059013		



Recommended accessories

Fork coupling Z103 G3 (backlash free),

Process-controlled indicators Signal conditioner MUP.../ MUK ... for standardized output signals

Important

All the values given in this data sheet for linearity, lifetime and temperature coefficient in the voltage dividing mode are quoted for the device operating with the wiper voltage driving on operational amplifier working as a voltage follower, where virtually no load is applied to the wiper ($l_e \le 1~\mu A$).